tbs electronics



Powersine Combi

combined inverter, battery charger and AC transfer switch

Description | The PSC1600-12-60 and PSC1800-24-35 Powersine Combi products are based on the latest generation Powersine inverter engine, which guarantees very reliable operation and huge output power reserves. The Powersine Combi also features a powerful intelligent battery charger and an ultra fast AC transfer switch. All this is combined in a very compact, yet installer friendly unit.

The Powersine Combi offers many innovative features like AC Input Power Boost, which temporarily assists weak AC input sources when more power is needed than available. Another feature is AC Input Current Limit, which limits the maximum current consumed from the AC input source by the Powersine Combi in charger mode.

Furthermore, the Powersine Combi is equipped with a TBSLink port to connect to the TBS Universal Remote Control or to a Windows device for easy step by step configuration and readout through the TBS Dashboard software.

Also available are a fully configurable alarm relay output and a unique trigger input, that can convert external trigger commands into a number of Powersine Combi status changes.

Each Powersine Combi comes standard with DC cables, a temperature sensor and a very clear installation and operating instruction manual.

> © 2011-2012 tbs electronics by PSC1K3D-EN-REVD • www.tbs-electronics.com



Features

- True sinewave AC output
- Robust industrial design
- High surge power output
- Powerful 4-stage battery charger
- Power factor corrected AC input
- Fast AC transfer switch
- AC Input Power Boost
- AC Input Current Limit
- Protected against high/low battery voltage, high temperature, overload, short circuit, high ripple voltage and low AC input voltage
- Automatic Standby function to reduce no-load power consumption
- Variable speed fan for silent operation
- Remote on/off capability
- Configurable alarm relay
- Versatile trigger input
- Remote control capability via TBSLink
- Easy to access connection bay for installing AC-, DC and control wiring
- 1.5 meters DC connection cable included
- CE certified
- 24 month warranty



Applications

- Recreational vehicles
- Marine applications
- Solar power systems
- Industrial systems
- Mobile entertainment systems
- Service vehicles
- Remote homes



Accessories

- Universal Remote Control with LCD¹⁾
- TBSLink communication kit including software
- Alarm output expander

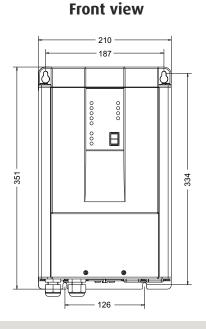


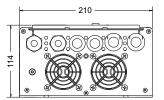
Technical specifications

Parameter		PSC1600-12-60	PSC1800-24-35
Inverter stage			
Output power ¹⁾	Pnom	1300VA	1400VA
	P10minutes	1600VA	1800VA
	Psurge	2500VA	3000VA
Output voltage / frequency		230Vac ± 2% / 50Hz ± 0.05%	
Output waveform		True sinewave (THD < 5% ¹⁾ @ Pnom)	
Input voltage (±3% tolerance):	Nominal	12V	24V
	Range	10.5 ²⁾ – 16Vdc	21 ²⁾ – 32Vdc
Maximum efficiency		92%	94%
No load power consumption ³⁾ [ASB]		<10W [2.0W]	<12W [3.5W]
Charger stage			
AC input voltage		185 - 270VAC / 45 - 65Hz / PF > 0.95	
Maximum continuous charging current⁴)		60A	35A
Standard charge voltage (bulk / float @ 25°C)		14.3V / 13.3V (programmable)	28.6V / 26.6V (programmable)
Charge algorithm		IUoUoP, intelligent 4-stage, temperature compensated (programmable)	
AC Transfer switch			
Maximum continuous current		16Arms	
Transfer time (typical)		0ms (inverter → mains) / < 5ms (mains → inverter)	
General			
TBSLink enabled		Yes	
Protections		high/low battery voltage, high temperature, overload, short circuit,	
		high ripple voltage and low AC input voltage	
DC connections		Two wires, length 1.5 meters, 35mm ²	
AC connections		Screw terminals	
Enclosure body size		351 x 210 x 114mm	
Total weight		10.7 kg	
Protection class / operating temp. / storage temp.		IP21 / -20°C to + 50 °C / -40°C to + 80 °C (humidity max. 95 % non condensing)	
Standards		CE marked meeting EMC directive 2004/108/EC and LVD 2006/95/EC complying with EN60335-1, EN60335-2-29 and RoHS 2002/95/EC	

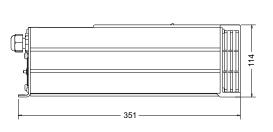
Note: the given specifications are subject to change without notice.

Dimensions





Bottom view



Side view

Measured with resistive load at 25°C ambient. Power ratings are subject to a tolerance of 10% and are decreasing as temperature rises with a rate of approx. 1.2%/°C starting from 25°C.
Undervoltage limit is dynamic. This limit decreases with increasing load to compensate the voltage drop across cables and connections.
Measured at nominal input voltage and 25°C
At high ambient temperatures, maximum output current shall be reduced automatically