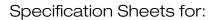
Dometic



Specification Sheets for:

Refrigerators & Freezers Do-It-Yourself Cooling Kits Custom Refrigeration Eskimo Ice Systems





Refrigerators & Freezers Do-It-Yourself Cooling Kits Custom Refrigeration Eskimo Ice Systems

Lit. ID#	Revision Date	Description	Page		
		REFRIGERATORS/FREEZERS			
2604	12/10/10	CR Series Front-Loading Refrigerators/Freezers	3		
2603	05/13/08	RS Series Front-Loading Refrigerators/Freezers	5		
2605	05/13/08	RPF-50SS Front-Loading Freezer	7		
2607	08/06/10	CF Series Portable Refrigerators/Freezers	9		
2691	06/30/09	CB Series Top-Loading Refrigerators/Freezers	11		
2690	12/10/10	CD-030 Drawer Refrigerator	13		
		DO-IT-YOURSELF COOLING KITS			
2693	10/22/10	Adler/Barbour ColdMachine Series	15		
2692	06/30/09	CoolMatic Series	17		
2694	06/30/09	Adler/Barbour CS-NC-15 Kit	19		
CUSTOM REFRIGERATION					
0831	05/28/10	KRA Cabinet Condensing Units	21		
2146	10/23/09	Grunert Passagemaker Series	23		
0974	05/18/06	Custom Evaporators	25		
2148	05/30/06	Dry Evaporator Plates	27		
2147	05/30/06	Grunert Holdover Plates	29		
		ESKIMO ICE SYSTEMS			
2450	08/28/09	Eskimo Ice Fishbox Ice Systems	31		
2617	08/21/09	Ice Cube Fishbox Ice System	33		

CR Series Refrigerators/Freezers

For Your Galley or Cockpit



Luxury meets performance and top-of-the-line technology with Dometic's CR Series of premium refrigerators with freezer

compartments. CR refrigerator/freezers are constructed for the rigors of marine use, but designed to compliment any galley or cockpit.

Each CR Series appliance is equipped with a premium Danfoss DC compressor, providing excellent cooling performance, ultra-quiet operation, and minimal power consumption whether operating on DC or AC power. During rough sea conditions, the door remains securely closed—at top and bottom—as a result of the patented double-lock mechanism. The CR's vent mechanism holds the door open slightly for easy defrosting and mildew prevention. The door can be set to

open to the left or right to accommodate any galley configuration.



Award Winning Design

"Beyond pleasing aesthetics, the CR Series compressor refrigerators offer several clever design touches, including a lock to allow the cabinet to ventilate when not in use and a very positive latching mechanism."

— As commented by the awards jury at METS Amsterdam, the world's leading trade show for marine equipment

Key Benefits

- 12/24 volts DC; 110/220 volts AC.
- Exclusive protected evaporator eliminates the risk of ice-pick damage.
- Cool-blue interior light.
- Diagnostic circuitry installed with green and red LED indicator lights.
- Face panel is interchangeable—even while installed in the boat.
- Four sizes and many colors to choose from.
- Recessed handle provides a smooth, sleek surface.
- Full-width freezer compartment.
- Features include egg tray, bottle holder, extralarge vegetable bin, and adjustable shelves and racks.

ISO 9001:2008

D Dometic

Specification Details for CR Series Refrigerators/Freezers

Model	CR-1050	CR-1065	CR-1080	CR-1110
Freezer Gross Capacity	4.8 quarts (4.5 liters)	4.8 quarts (4.5 liters)	4.8 quarts (4.5 liters)	8.9 quarts (8.4 liters)
Refrigerator Gross Capacity	1.7 cu ft (48.1 liters)	2.3 cu ft (65.1 liters)	2.8 cu ft (79.1 liters)	3.8 cu ft (107 liters)
Voltage	12/24V DC (110/220V AC)			
Avg. Power Consumption	40 watts (3.3 amps)	40 watts (3.3 amps)	40 watts (3.3 amps)	45 watts (3.75 amps)
Insulation	CFC-free polyurethane	CFC-free polyurethane	CFC-free polyurethane	CFC-free polyurethane
Compressor	Danfoss BD35F	Danfoss BD35F	Danfoss BD35F	Danfoss BD35F
Refrigerant	Environmentally safe R-134A	Environmentally safe R-134A	Environmentally safe R-134A	Environmentally safe R-134A
Material	Stainless-steel fittings, plastic interior, door frame in plastic body with coated-metal frame	Stainless-steel fittings, plastic interior, door frame in plastic body with coated-metal frame	Stainless-steel fittings, plastic interior, door frame in plastic body with coated-metal frame	Stainless-steel fittings, plastic interior, door frame in plastic body with coated-metal frame
Color Options	CR-1050U/F: black face panel, black door surround, black flush- mount flange	CR-1065U/F: black face panel, black door surround, black flush- mount flange	CR-1080U/F: black face panel, black door surround, black flush- mount flange	CR-1110U/F: black face panel, black door surround, black flush- mount flange
	CR-1050E/F-W: white face panel, silver door surround, silver flushmount flange	CR-1065E/F-W: white face panel, silver door surround, silver flushmount flange	CR-1080E/F-S: stainless-steel face panel, silver door surround, silver flush-mount flange	CR-1110E/F-S: stainless-steel face panel, silver door surround, silver flush-mount flange
	CR-1050E/F-S: stainless-steel face panel, silver door surround, silver flush-mount flange	CR-1065E/F-S: stainless-steel face panel, silver door surround, silver flush-mount flange		
*Cut-Out Dimensions with flush-mount flange	16.1" W x 21.3" H x 19.6" D (408mm x 542mm x 497mm)	18.8" W x 21.1" H x 21.3" D (478mm x 537mm x 542mm)	19.9" W x 25.6" H x 20.9" D (505mm x 649mm x 530mm)	21.6" W x 29.8" H x 22.1" D (548mm x 756mm x 560mm)
*Cut-Out Dimensions with space-saver flange	15.1" W x 21.0" H x 17.7" D (383mm x 532mm x 450mm)	17.9" W x 21.1" H x 19.4" D (454mm x 535mm x 494mm)	18.9" W x 25.5" H x 19.0" D (481mm x 648mm x 481mm)	20.6" W x 29.7" H x 20.1" D (523mm x 755mm x 511mm)
Net Weight	42 lbs (19 kg)	46 lbs (20 kg)	52 lbs (23 kg)	62 lbs (28 kg)
Flange Options	EST-0050U: black space-saver EST-0050E: silver space-saver	EST-0065U: black space-saver EST-0065E: silver space-saver	EST-0080U: black space-saver EST-0080E: silver space-saver	EST-0110U: black space-saver EST-0110E: silver space-saver
Replacement Flange Options	EFM-0050U: black flush-mt EFM-0050E: silver flush-mt	EFM-0065U: black flush-mt EFM-0065E: silver flush-mt	EFM-0080U: black flush-mt EFM-0080E: silver flush-mt	EFM-0110U: black flush-mt EFM-0110E: silver flush-mt



 Premium cooling technology in an elegant design.



 Patented double-lock door mechanism (indicated by white arrows).



 Full-length recessed door handle provides comfortable opening and closing.



■ Freezer compartment with door.

DOMETIC MARINE DIVISION

2000 N. Andrews Ave. Ext. I Pompano Beach, FL 33069 USA I 954-973-2477 I Fax 954-979-4414 www.DometicUSA.com I MarineSales@DometicUSA.com

24/7 Tech Support for United States & Canada:

8:00 AM to 5:00 PM Eastern Time: 800-542-2477 After hours and weekends: 888-440-4494

International Sales & Service:





Built-In Refrigerator & Freezer

With Stainless-Steel Interior



Whether your journeys require reliable refrigeration or deep-freezing capability, the RSD-115 refrigerator and the RSF-115 freezer meet those needs. Each can be used as a stand-alone installation, or paired to create a cool side-by-side combination.

These attractive built-in units are ideally designed for the rigors of mobile use. A steel frame fitted on all edges keeps the overall body firmly in place. Additional stability is provided by a sturdy steel sheet behind the insulation instead of the typical cardboard fill. The 3.94 cubic-foot refrigerator and the 3.9 cubic-foot freezer are each equipped with a powerful Danfoss compressor.

During rough sea conditions, the door remains securely closed—at top and bottom—as a result of the patented double-lock door mechanism. When not in use, choose the mechanism's vent position, which holds the door open slightly for easy defrosting and mildew prevention. The attractive, unobtrusive, full-width handle provides comfortable opening and closing. Enjoy optimal ease of movement with a door you can set to open left or right to accommodate any galley configuration.

Key Benefits

- 12/24 volts DC.
- Optional factory-installed adapter for AC operation.
- Danfoss BD35F compressor provides extremely quiet operation.
- Brushed stainless-steel finish.
- Reversible door opening.
- Interior light.
- Choice of standard mount or flush mount flange.

Specification Details for RSD-115 & RSF-115

Model	RSD-0115E Refrigerator	RSF-0115E Freezer
Gross Capacity	3.94 cubic feet	3.9 cubic feet
Voltage	12/24V DC	12/24V DC
Average Power Consumption	45 watts / 3.3 amps	50 watts / 4.1 amps
Insulation	CFC-free polyurethane	CFC-free polyurethane
Compressor	Danfoss BD35F	Danfoss BD35F
Refrigerant	Environmentally-safe R134A	Environmentally-safe R134A
Material	Stainless-steel fittings, stainless-steel interior, door frame in plastic body with coated metal frame	Stainless-steel fittings, stainless-steel interior, door frame in plastic body with coated metal frame
Color	Stainless-steel face panel, black door surround, black flange	Stainless-steel face panel, black door surround, black flange
Cut-Out Dimensions	20.5"W x 29.12"H x 22"D 520mm x 739mm x 558mm	20.5"W x 29.12"H x 22"D 520mm x 739mm x 558mm
Net Weight	63 lbs / 28.5 kg	63 lbs / 28.5 kg
Interior Light	Yes	Yes
Reversible Door Opening	Yes, left or right	Yes, left or right
AC Adapter Option	MPS-35	MPS-35
Flange Options: Standard Mount, Black Flush Mount, Black	EST-0400 EFM-0400	EST-0400 EFM-0400

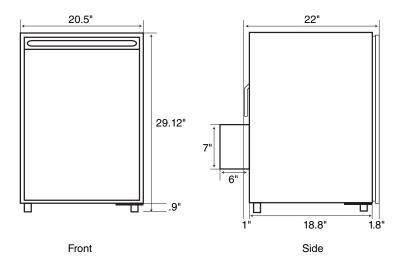


Compressor can be mounted up to five feet away.



■ Condensation drain.

Dimensions for RSD-115 & RSF-115





DOMETIC MARINE DIVISION


2000 N. Andrews Ave. Ext. I Pompano Beach, FL 33069 USA I 954-973-2477 I Fax 954-979-4414 www.DometicUSA.com I MarineSales@DometicUSA.com

24/7 Tech Support for United States & Canada:

8:00 AM to 5:00 PM Eastern Time: 800-542-2477 After hours and weekends: 888-440-4494

International Sales & Service:





Full-Size Built-In Freezer

With Easy-to-Clean Plastic Interior



Equipped with a powerful Danfoss compressor, the RPF-50SS offers 1.6 cubic feet of deep-freezing space. Frozen

food is practical and convenient, both at home and on-the-move. But if the freezer compartment in your onboard fridge is too small to accommodate all you want to take on your journey, check out this full-size freezer offered by Dometic. The RPF-50SS can be used as a stand-alone freezer or paired with the same size refrigerator to create a cool side-by-side combination.

During rough sea conditions, the door remains securely closed—at top and bottom—as a result of the patented double-lock door mechanism. When not in use, choose the mechanism's vent position, which holds the door open slightly for easy defrosting and mildew prevention. The attractive, unobtrusive, full width handle provides comfortable use. Enjoy optimal ease of movement with a door you can set to open left or right to accommodate any galley configuration.

Key Benefits

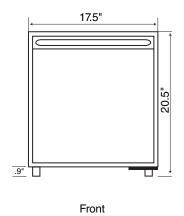
- 12/24 volts DC.
- Optional factory-installed adapter for AC operation.
- Danfoss BD35F compressor provides extremely quiet operation.
- Brushed stainless-steel finish.
- Condensation drain.
- Reversible door opening.
- Interior light.
- Choice of standard mount or flush mount flange.

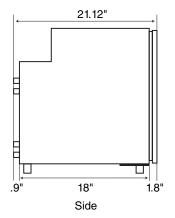


Specification Details for RPF-50SS

•	
Model	RPF-0050SS
Gross Capacity	1.6 cubic feet
Voltage	12/24V DC
Average Power Consumption	40 watts / 3.3 amps
Insulation	CFC-free polyurethane
Compressor	Danfoss BD35F
Refrigerant	Environmentally-safe R134A
Material	Stainless-steel fittings, plastic interior, door frame in plastic body with coated metal frame
Color	Stainless-steel finish face panel, black door surround, black flange
Cut-Out Dimensions	17.5" W x 20.5" H x 21.12" D 444mm x 520mm x 536mm
Net Weight	55 lbs / 25 kg
Interior Light	Yes
Reversible Door Opening	Yes, left or right
AC Adapter Option	MPS-35
Flange Options: Standard Mount, Black Flush Mount, Black	EST-0200 EFM-0200

RPF-50SS Dimensions







■ Condensation drain.



■ Easy to clean plastic interior.

DOMETIC MARINE DIVISION

2000 N. Andrews Ave. Ext. I Pompano Beach, FL 33069 USA I 954-973-2477 I Fax 954-979-4414 www.DometicUSA.com I MarineSales@DometicUSA.com

24/7 Tech Support for United States & Canada:

8:00 AM to 5:00 PM Eastern Time: 800-542-2477 After hours and weekends: 888-440-4494

International Sales & Service:





CF Series Portable Refrigerators/FreezersRefrigerate or Freeze to 0°F



CF Series refrigerators/freezers offer powerful cooling and deep-freezing from 50° to 0°F and state-of-the-art electronics for additional convenience. There's an ideal appliance for every requirement – from the slim 19-quart model to the extra-large capacity 113-quart model. The CF Series features a quick-chill/turbo function which runs the compressor at maximum performance until the desired temperature is reached. All models work perfectly even in inclined positions.



Special electronics include a digital temperature display in Fahrenheit or Celsius. Eight models (CF-25 to CF-110)

are equipped with a unique soft-touch operating panel.

Insulating and Protective Covers with Velcro® closures and zip panels are available for all CF Series Refrigerators/Freezers. Constructed of high-quality Oxford nylon, the covers feature aluminum-coated polyester insulation and a non-skid bottom. The operating panel and connection sockets remain accessible through openings in the cover. Convenient side pockets store small items.

Key Benefits

- AC/DC or DC-only models.
- Seven sizes to choose from.
- Can operate as a refrigerator or freezer.
- Lightweight and easily portable.
- Battery monitor with low-voltage shut-off protects against a dead battery.
- Memory feature maintains presets if the system is turned off.





Specification Details for the CF Series Portable Refrigerators/Freezers

Model	CF-018DC	CF-025DC	CF-035AC	CF-040AC	CF-050DC	CF-050AC	CF-080AC	CF-110AC
Gross Capacity (qt./cu. ft.)	19/0.70	24/0.90	33/1.10	39/1.30	52/1.70	52/1.70	85/2.80	113/3.77
12 oz. Can Capacity	23	27	41	48	89	89	103	144
Voltage	12/24V DC	12/24V DC	12/24V DC, 100-240V AC	12/24V DC, 100-240V AC	12/24V DC	12/24V DC, 100-240V AC	12/24V DC, 100-240V AC	12/24V DC, 100-240V AC
Avg. Power Consumption	35 watts, 2.9 amps	35 watts, 2.9 amps	45 watts, 3.75 amps	45 watts, 3.75 amps	45 watts, 3.75 amps	45 watts, 3.75 amps	65 watts, 4.5 amps	65 watts, 4.5 amps
Insulation				CFC-free poly	CFC-free polyurethane foam			
Compressor				Danfoss	Danfoss BD35F			
Refrigerant				R-1	R-134A			
Cabinet Material			High-impact	High-impact polypropylene			Coated sheet steel	Coated sheet steel
Lid Material				Weather-resista	Weather-resistant polyethylene			
Color				Pale gray,	Pale gray/dark gray			
L x H x W (in/mm)	18.0 × 16.0 × 12.0 457 × 406 × 304	21.7 x 16.7 x 10.2 551 x 424 x 259	22.8 x 15.1 x 14.0 579 x 383 x 355	22.8 × 17.5 × 14.0 579 × 444 × 355	24.8 x 19.4 x 14.0 629 x 492 x 355	24.8 x 19.4 x 14.0 629 x 492 x 355	31 x 18.1 x 19.6 787 x 459 x 497	31.0 x 22.0 x 19.6 787 x 558 x 497
Net Weight (lbs/kg)	25.0/11.5	27.5/12.5	33.0/15.0	35.0/16.0	40.0/18.0	40.0/18.0	68.0/31.0	73.0/33.0
Lid	Hinged	Removable	Removable	Removable	Removable	Removable	Hinged	Hinged
Standard Features	Repositional grid Carrying handle	Special electronics Removable coated- wire basket	Special electronics Removable carrying handles Removable coatedwire grid Interview light	Special electronics Removable carrying handles Removable coated- wire basket Interior light	Special electronics Removable carrying handles Removable coated-wire basket wire basket Interior light	Special electronics Removable carrying handles Removable coated-wire basket Interior light	Special electronics Removable carrying handles Removable coated-wire basket Interior light	Special electronics Removable carrying handles Parenovable coated- wire baskets Interior light
Accessories	 AC adapter Insulating/protective cover (IC-CF-18) 	 AC adapter Insulating/protective cover (IC-CF-25) 	 Insulating/protective cover (IC-CF-35) 	 Insulating/protective cover (IC-CF-40) 	 AC adapter Insulating/protective cover (IC-CF-50) 	 Insulating/protective cover (IC-CF-50) 	 Insulating/protective cover (IC-CF-80) 	• Insulating/protective cover (IC-CF-110)



■ The CF-50 fits in most marine slide drawers.

DOMETIC MARINE DIVISION

2000 N. Andrews Ave. Ext. I Pompano Beach, FL 33069 USA I 954-973-2477 I Fax 954-979-4414 www.DometicUSA.com I MarineSales@DometicUSA.com

Dealer:

24/7 Tech Support for United States & Canada: 8:00 AM to 5:00 PM Eastern Time: 800-542-2477

After hours and weekends: 888-440-4494

International Sales & Service: Europe & the Middle East: Call +44(0)870-330-6101 For all other areas visit our website to find your nearest distributor.

Environmentally Responsible

Specifications and availability subject to change without notice.

L-2607 Rev. 20100806


CB Series Refrigerators/Freezers

Top-Loading, Space-Saving Built-Ins



The top-loading CB Series can operate as built-in refrigerators or freezers depending on the temperature you set. Available in 1.3 cu. ft. (36 liters), 1.4 cu. ft. (39 liters), and 3.5 cu. ft. (100 liters) capacities, these units have energy-efficient Danfoss compressors that run on 12/24V DC power or 110/220V AC power (optional).

A CB unit permanently installs in a cupboard space and continues working even in inclined positions. Its lift-off lid has superior seal and insulation and can accommodate a laminate to match your countertops.



CB Series refrigerators/freezers feature a convenient space-saving design and an easy-open lid.

Key Benefits

- Permanent installation in cupboard space.
- Lid can accommodate laminate to match countertops.
- Ideal for use as a bait freezer or refrigerator.
- Stainless-steel interior housing.
- Impeccable operation in inclined positions.
- Lift-off lid with superior seal and insulation.
- Top loading for improved efficiency and better performance.
- CFC-free polyurethane insulation.
- Variable thermostat allows operation at a wide range of temperatures from refrigeration to freezing.
- Environmentally safe R-134a refrigerant.

ISO 9001:2008

D Dometic

Specification Details for CB Series Top-Loading Refrigerators/Freezers

Model	CB-036	CB-040	CB-110
Gross Capacity	1.3 cu. ft. (36 liters)	1.4 cu. ft. (39 liters)	3.5 cu. ft. (100 liters)
Voltage	12/24V DC 10/220V AC Optional	12/24V DC 10/220V AC Optional	12/24V DC 10/220V AC Optional
Avg. Power Consumption	45 watts/3.75 amps	45 watts/3.75 amps	60 watts/3.75 amps
Insulation	1.6 in. (40mm) solid polyurethane foam	1.6 in. (40mm) solid polyurethane foam	2.0 in. (50mm) solid polyurethane foam
Compressor	Danfoss BD35F	Danfoss BD35F	Danfoss BD35F
Refrigerant	Environmentally safe R-134A	Environmentally safe R-134A	Environmentally safe R-134A
Material	Zinc-coated sheet steel with stainless-steel interior; shock resistant plastic base.	Zinc-coated sheet steel with stainless-steel interior; shock resistant plastic base.	Zinc-coated sheet steel with stainless-steel interior; shock resistant plastic base.
Color	Gray body with dark gray lid.	Gray body with dark gray lid.	Gray body with dark gray lid.
Cut-Out Dimensions (WxHxD)	16.0" x 16.0" x 23.0" ⁽¹⁾ (406mm x 406mm x 584mm ⁽¹⁾)	13.3" x 26.0" x 19.7" (337mm x 660mm x 500mm)	19.1" x 25.6" x 31.7" (485mm x 650mm x 805mm)
Net Weight	41 lbs./18.59 kg.	44 lbs./19.95 kg.	62 lbs./27.9 kg.

Notes:

⁽¹⁾ Depth is 16.0" (406mm) if the compressor is mounted remotely.



DOMETIC MARINE DIVISION

2000 N. Andrews Ave. Ext. I Pompano Beach, FL 33069 USA I 954-973-2477 I Fax 954-979-4414 www.DometicUSA.com | MarineSales@DometicUSA.com

24/7 Tech Support for United States & Canada:

8:00 AM to 5:00 PM Eastern Time: 800-542-2477 After hours and weekends: 888-440-4494

International Sales & Service:



Dealer:	

CD-030 Drawer Refrigerator

Smart Cooling for Confined Spaces



This compact refrigerator turns any unused nook into a practical 31 quart (29 liter) cooler. The CD-030 permanently installs in any cupboard space. A convenient variable thermostat protects your contents from freezing, and the Danfoss compressor is extremely energy efficient.

For installation flexibility, the compressor can be mounted on the unit's rear, left or right side, or up to 5 ft. (1.5 m) away. The CD-030 drawer refrigerator provides a very energy efficient, flexible solution for boats with limited space.

Key Benefits

- Permanent installation in cupboard space or under a settee.
- Easy pull drawer on ball-bearing slides.
- Continually variable thermostat prevents contents from freezing.
- Compressor can be mounted on the unit's rear, left or right side, or up to 5 ft. (1.5 m) away.
- Extremely energy efficient.
- Available in black or white.



The CD-030 converts empty niches in the galley or under a settee into a 30-liter capacity refrigerator.

ISO 9001:2008

L-2690 Rev. 20101210



Specification Details for CD-030 Drawer Refrigerator

Model	CD-030DC
Gross Capacity	31 quarts/29 liters
Voltage	12/24V DC 10/220V AC Optional
Average Power Consumption	40 watts/3.3 amps
Insulation	CFC-free polyurethane
Compressor	Danfoss BD35F
Refrigerant	Environmentally safe R-134A
Material	Sturdy metal housing with injection-molded parts
Color Options	CD-030DC-D65A: Black drawer CD-030DCW-D65A: White drawer
Cut-Out Dimensions (WxHxD)	17.0" x 9.8" x 28.7" ⁽¹⁾ (431mm x 248mm x 728mm ⁽¹⁾)
Net Weight	44 lbs./19.95 kg.

Notes:

DOMETIC MARINE DIVISION


2000 N. Andrews Ave. Ext. I Pompano Beach, FL 33069 USA I 954-973-2477 I Fax 954-979-4414 www.DometicUSA.com I MarineSales@DometicUSA.com

24/7 Tech Support for United States & Canada:

8:00 AM to 5:00 PM Eastern Time: 800-542-2477 After hours and weekends: 888-440-4494

International Sales & Service:





 $^{^{\}mbox{\tiny (1)}}$ Depth is 20.0" (508mm) if the compressor is mounted remotely.

Hen Quick Ses

Adler/Barbour ColdMachine Kits

Customized Do-It-Yourself Refrigeration



VD-150 Evaporating Unit (shown with ice trays)


Performance, efficiency, and quality are hallmarks of Adler/Barbour ColdMachine Kits by Dometic. Two configurations are offered: The air-cooled CU-100 ColdMachine, and the air- and water-cooled CU-200 SuperColdMachine. Powered by a Danfoss BD50F compressor, these easy-to-install units provide up to 15 cu. ft. (424 liters) of refrigeration and work with a variety of 100-Series evaporators (see reverse side).

ColdMachines are specifically designed to survive the rigors of the harsh marine environment, and to provide exceptional performance in hot and humid conditions, erratic or low voltage, and continuous use.

ColdMachine kits now come with self-sealing quick-connect fittings for easy attachment. Unlike the old "one-shot" connections, quick-connect fittings can be disconnected and reconnected whenever necessary without loss of refrigerant or exposing the system to air or moisture.

Dometic also offers quick-connect adapters (shown below), which join "one-shot" units to their quick-connect counterparts (professional installation required).

ColdMachine or Evaporator With "One-Shot" Connections



ColdMachine or Evaporator With Quick-Connect Fittings

Key Benefits

- Now with self-sealing quick-connect fittings.
- Oversized air condensers.
- Up to 15 cu. ft. (424 liters) of refrigeration.
- Danfoss BD50F compressor provides 25% more cooling performance.
- Stainless-steel construction.
- Shrouded forced-air condensers.
- Modular phone-jack connection for thermostat
- Quick-connect adapters keep older "oneshot" units in service.
- Optimal performance in warmer waters.
- High-CFM fan.
- Built-in troubleshooting diagnostics.
- Environmentally safe R-134a refrigerant.
- Can be installed up to 15 ft. (4.57 m) from evaporator.
- Precharged and ready to install.

ISO 9001:2008

L-2693 Rev. 20101022

D Dometic

16 Refrigerators/Freezers

Technical Specifications for Adler/Barbour ColdMachine Cooling Units

Model	CU-100 ColdMachine	CU-200 SuperColdMachine
Capacity	15.0 cu. ft. (424 liters)	15.0 cu. ft. (424 liters)
Voltage	12V DC	12V DC
Application	General Boating	Tropical-Water Boating
Dimensions (WxHxD)	10.0 in. x 7.5 in. x 11.1 in. (254mm x 190mm x 281mm)	10.0 in. x 7.5 in. x 11.1 in. (254mm x 190mm x 281mm)
Net Weight	18 lbs./8.2 kg.	18 lbs./8.2 kg.



Technical Specifications for Adler/Barbour 100 Series Evaporating Units

Model	VD-150	VD-151	VD-152
Capacity	9.0 cu. ft. (254 liters)	9.0 cu. ft. (254 liters)	15.0 cu. ft. (424 liters)
Application	Medium-sized refrigerator to small freezer	Medium-sized refrigerator to small freezer	Large-sized refrigerator to medium freezer
Configuration	Closed evaporator	Closed evaporator with door	Closed evaporator
Dimensions (WxHxD)	10.5 in. x 11.0 in. x 6.0 in. (266mm x 279mm x 152mm)	10.75 in. x 7.0 in. x 11.25 in. (273mm x 177mm x 285mm)	15.0 in. x 12.0 in. x 6.0 in. (381mm x 304mm x 152mm)
Net Weight	12 lbs. (5.4 kg.)	10 lbs. (4.5 kg.)	13 lbs. (5.9 kg.)
Image			
Model	VD-153	VD-160	Optional Water-Cooling Kit
Capacity	15.0 cu. ft. (424 liters)	4 cu. ft. (113 liters)	Simplify water cooling installation for your
Application	Large-sized refrigerator to medium freezer	Medium- to small-sized freezer	CU-200 SuperColdMachine. Kit includes 12V DC water pump and mounting bracket, 5 ft. of 5/8" hose, 10 ft. of 3/8" hose, hose
Configuration	Closed evaporator with door	Power plate with holdover capabilities	clamps, seawater strainer, 5/8" plastic through-hull discharge fitting, wiring diagram
Dimensions (WxHxD)	15.5 in. x 7.5 in. x 12.0 in. (393mm x 190mm x 304mm)	19.0 in. x 11.25 in. 1.25 in. (482mm x 285mm x 31mm)	and mounting screws. Pump draws less than 1A and must be plumbed to a seawater
Net Weight	14 lbs. (6.4 kg.)	23 lbs. (10.4 kg.)	source for operation. P/N #C8350
Image			000

DOMETIC MARINE DIVISION

2000 N. Andrews Ave. Ext. I Pompano Beach, FL 33069 USA I 954-973-2477 I Fax 954-979-4414 www.DometicUSA.com | MarineSales@DometicUSA.com

24/7 Tech Support for United States & Canada:

8:00 AM to 5:00 PM Eastern Time: 800-542-2477 After hours and weekends: 888-440-4494

International Sales & Service:

Europe & the Middle East: Call +44(0)870-330-6101 For all other areas visit our website to find your nearest distributor.





Dealer:

CoolMatic Cooling Kits

Customized Do-It-Yourself Refrigeration



Performance, efficiency, and quality are hallmarks of the CoolMatic 80 Series by Dometic. Compact, easy-to-install CoolMatic units are designed to provide up to 8.8 cu. ft. (249 liters) of refrigeration or up to 2.5 cu. ft. (65 liters) of deep freezing. Powered by a Danfoss BD35F compressor, the versatile CoolMatic Series offers three different configurations for installation flexibility and tailor-made cooling applications.

These cooling units are designed to work with CoolMatic 80 Series Evaporating units. Six configurations are offered (see reverse side) to match the performance of the compressor.

The CoolMatic Series is specifically designed to survive the rigors of the harsh marine environment, and to provide exceptional performance in hot and humid conditions, erratic or low voltage, and continuous use.



Key Benefits

- Designed for small to medium refrigerator or small freezer capacities.
- Designed to work in warmer waters.
- Corrision-resistant stainless-steel mounting plate.
- Applications up to 8.8 cu. ft. (249 liters) of refrigeration and up to 2.5 cu. ft. (65 liters) of deep freezing.
- Equipped with a power-regulated Danfoss BD35F compressor.
- Environmentally-safe R-134a refrigerant.
- Six evaporator types to match the performance of the compressor (details on reverse side).



CU-84

L-2692 Rev. 20090630



Technical Specifications for CoolMatic 80 Series Cooling Units

Model	CU-84	CU-85	CU-86
Capacity	Refrigeration: 8.83 cu. ft. (250 liters) Deep freezing: 2.47 cu. ft. (70 liters)	Refrigeration: 8.83 cu. ft. (250 liters) Deep freezing: 2.47 cu. ft. (70 liters)	Refrigeration: 8.83 cu. ft. (250 liters) Deep freezing: 2.47 cu. ft. (70 liters)
Voltage	12/24V DC	12/24V DC	12/24V DC
Configuration	Horizontal Platform	Square Layout	Vertical or Wall Mount
Dimensions (WxHxD)	15.2 in. x 6.1 in. x 5.1 in. (386mm x 155mm x 129mm)	8.7 in. x 6.1 in. x 8.7 in. (220mm x 155mm x 220mm)	8.7 in. x 9.0 in. x 7.6 in. (220mm x 228mm x 193mm)
Net Weight	13.2 lbs. (5.98 kg.)	13.2 lbs. (5.98 kg.)	14.3 lbs. (6.40 kg.)
Installation			

Technical Specifications for Adler/Barbour 80 Series Evaporating Units

Model	VD-04	VD-05	VD-08
Capacity	4.5 cu. ft. (127 liters)	4.5 cu. ft. (127 liters)	5.6 cu. ft. (158 liters)
Configuration	"L" shape	Plate	90° Angle
Dimensions (WxHxD)	14.8 in. x 10.0 in. x 3.9 in. (357mm x 254mm x 99mm)	14.8 in. x 13.7 in. x 1.0 in. (375mm x 348mm x 25.4 mm)	13.4 in. x 17.7 in. x 10.6 in. (340mm x 449mm x 269mm)
Net Weight	3.3 lbs. (1.49 kg.)	3.3 lbs. (1.49 kg.)	4.4 lbs. (1.99 kg.)
Installation			
Model	VD-09	VD-15	VD-18
Capacity	5.6 cu. ft. (158 liters)	7.0 cu. ft. (198 liters)	4.5 cu. ft. (127 liters)
Configuration	"O" shape	Circulating Air	Plate
Dimensions (WxHxD)	14.4 in. x 5.5 in. x 10.6 in. (365mm x 139mm x 269mm)	8.6 in. x 10.8 in. x 2.6 in. (218mm x 274mm x 66mm)	9.8 in. x 13.7 in. x 1.0 in. (248mm x 347mm x 25.4mm)
Net Weight	4.4 lbs. (1.99 kg.)	4.4 lbs. (1.99 kg.)	3.1 lbs. (1.40 kg.)
Installation			

DOMETIC MARINE DIVISION

2000 N. Andrews Ave. Ext. I Pompano Beach, FL 33069 USA I 954-973-2477 I Fax 954-979-4414 www.DometicUSA.com I MarineSales@DometicUSA.com

24/7 Tech Support for United States & Canada:

8:00 AM to 5:00 PM Eastern Time: 800-542-2477 After hours and weekends: 888-440-4494

International Sales & Service:





CS-NC-15 Cooling Kit

Super Compact and Easy-to-Install



The CS-NC-15 compact cooling kit consists of the high-performance air-circulating VD-15 fin evaporator and the power-regulated CoolMatic cooling unit. These two units in one kit offer a perfect match of rapid-chill capability and high cooling performance.

The tried and tested Danfoss BD35F compressor ensures economical and super quiet operation. This cooling unit is specifically designed for chest coolers with capacities from 2.12 cu. ft. (60 liters) for deep freezing to 8.8 cu. ft. (249 liters) for normal refrigeration.

Installation is quick and easy. All that's required is a hole cut to match the size of the cooling kit. The CS-NC-15 is then simply screwed from inside to the mounting plate.

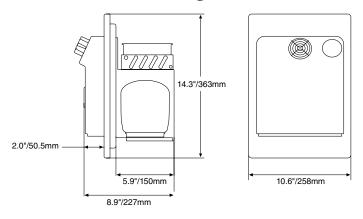
Key Benefits

- Ideal for converting an existing, passive, insulated cooling area into a full, compressor-powered refrigerator.
- Up to 8.8 cu. ft. (249 liters) of refrigeration.
- Rapid chill capability with forced air circulation operation.
- Efficient Danfoss BD35F compressor.
- Vertical layout or wall mount.
- Integrated low voltage protection.
- Continuously variable thermostat.
- Integrated rubber seal ensures that the coolbox is securely sealed.
- Coolant lines are fully assembled and connected at the factory.
- Environmentally-safe R-134a refrigerant.

ISO 9001:2008

Technical Specifications for Adler/Barbour CS-NC-15 Cooling Kit

Model	CS-NC-15
Capacity	Deep Freezing: 2.12 cu. ft. (60 liters) Refrigerating: 8.8 cu. ft. (249 liters)
Voltage	12/24V DC
Dimensions (WxHxD)	10.6 in. x 14.3 in. x 8.9 in. (258mm x 363mm x 227mm)
Net Weight	14 lbs. (6.35 kg.)
Installation	



DOMETIC MARINE DIVISION

2000 N. Andrews Ave. Ext. I Pompano Beach, FL 33069 USA I 954-973-2477 I Fax 954-979-4414 www.DometicUSA.com I MarineSales@DometicUSA.com

24/7 Tech Support for United States & Canada:

8:00 AM to 5:00 PM Eastern Time: 800-542-2477 After hours and weekends: 888-440-4494

International Sales & Service:





len lon Profile

KRA Cabinet Condensing Units For Use In Refrigeration & Freezer Systems



KRA cabinet condensing units are designed for use in direct expansion refrigeration and freezer systems, such as cockpit freezers/ refrigerators or catch-box chillers (not holdover plate systems), and can also be used with built-in galley freezer/refrigerators. KRA units work in conjunction with evaporator plates installed in an insulated box, or a box wrapped with evaporator tubing. Box temperatures between -5° F and 40° F (-20° C and 5° C) can be achieved with the proper application.

KRA condensing units are housed in an attractive white aluminum enclosure, which can be mounted on a vertical bulkhead or a horizontal shelf. An integral drain pan allows any condensate to be routed to the bilge or sump.

Units are available with 1/4, 3/8, and 1/2 HP compressors, and 115V 50/60Hz or 220V 50Hz. All KRAs have a durable cupronickel water-cooled condenser. Units are available in two condenser configurations: Air/water-cooled or water-cooled only. This dual configuration will ensure that the unit performs efficiently in hot engine rooms, while also allowing full air-cooled operation when no cooling water is available.

New Low-Profile Models

The water-cooled-only models are available in a new, compact, low-profile design. At 11" (280mm) tall, these units are 4.75" (121mm) shorter and 10 pounds (4.5kg) lighter than before. In addition, the re-configuration of the terminal strip and additional access covers enable easier installation and maintenance.

ISO 9001:2008

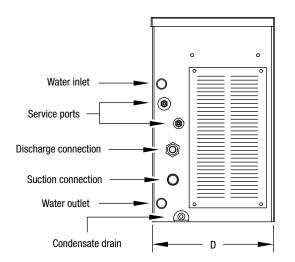
■ Refrigeration/f

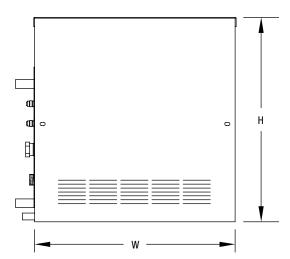
- Refrigeration/freezer condensing unit in attractive white aluminum enclosure.
- Air/water-cooled or water-cooled-only condensers available.
- Low-profile models available.
- Can be mounted on a vertical bulkhead or a horizontal shelf.
- Drain pan allows any condensate to be routed to the bilge or sump.
- 1/4, 3/8, and 1/2 HP compressors available.
- 115V 50/60Hz and 220V 50Hz models.
- Self-sealing, quick connect fittings.
- Charged with leak-detector dye.
- Digital thermostats available.
- Optional pre-charged refrigerant lines, in copper or flexible hose, available in lengths up to 25' (7.62m).
- Optional dual-box system provides two different boxes to be set at two different temperatures using only one condensing unit.



Technical Specifications for KRA Cabinet Condensing Units

Model	KRA025	KRA025 Water- Cooled Only	KRA025CK	KRA025CK Water- Cooled Only	KRA038	KRA038 Water- Cooled Only	KRA038CK	KRA038CK Water- Cooled Only	KRA050
Horsepower	1/4	1/4	1/4	1/4	3/8	3/8	3/8	3/8	1/2
Volts/Hz/Phase	115/60/1	115/60/1	220/50/1	220/50/1	115/60/1	115/60/1	220/50/1	220/50/1	115/60/1
Locked Rotor Amps (Comp)	40.0	40.0	14.8	14.8	40.0	40.0	17.5	17.5	68.0
Max. Circuit Breaker (Amps)	15.0	15.0	5.0	5.0	15.0	15.0	10.0	10.0	25.0
Min. Circuit Ampacity (Amps)	11.0	11.0	4.0	4.0	11.0	10.0	5.0	5.0	15.0
Full Load Amps (FLA) Cool	6.2	5.8	3.1	2.9	6.5	6.1	3.2	3.0	8.5
Width (in/mm)	14.25/362	14.25/362	14.25/362	14.25/362	14.25/362	14.25/362	14.25/362	14.25/362	16.1/409
Depth (in/mm)	8.75/222	8.75/222	8.75/222	8.75/222	8.75/222	8.75/222	8.75/222	8.75/222	10.3/262
Height (in/mm)	14.75/375	11.00/279	14.75/375	11.00/279	14.75/375	11.00/279	14.75/375	11.00/279	17.50/445
Weight (lbs/kg)	50/22.7	40/18.1	50/22.7	40/18.1	51/23.1	41/18.6	51/23.1	41/18.6	65/29.5





DOMETIC MARINE DIVISION

2000 N. Andrews Ave. Ext. I Pompano Beach, FL 33069 USA I 954-973-2477 I Fax 954-979-4414 www.DometicUSA.com I MarineSales@DometicUSA.com

24/7 Tech Support for United States & Canada:

8:00 AM to 5:00 PM Eastern Time: 800-542-2477 After hours and weekends: 888-440-4494

International Sales & Service:





Grunert Passagemaker Series

AC Operation Refrigeration Systems



Grunert Passagemaker compressors are hermetically sealed for quiet, efficient operation. Vibration isolators are incorporated in all mounting platforms to provide additional noise reduction.

Key Benefits

- Filter/drier is replaceable without refrigerant charge loss.
- Effectively cools one or multiple boxes of virtually any configuration.
- Sight glass / moisture indicator assembly to monitor system refrigerant charge.
- Remote electrical box is completely enclosed to protect all components.
- 5' (1.5 m) harness allows for a dry, accessible mounting location.
 Low 12 voltage controls provide an extra
- margin of safety.
- Hermetically sealed compressor for quiet, efficient operation.
- Vibration isolation mounts for additional noise reduction.
- Charge Guard® protection provides sealed access ports to ensure system integrity during handling and installation.



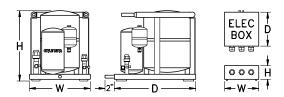
Technical Specifications for Passagemaker Series

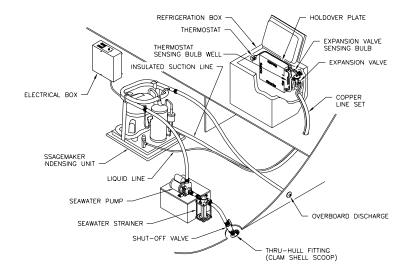
Model ¹	AC425	AC450	AC475	AC4100Z	AC4150Z	AC4200Z
Refrigerant	R-404A	R-404A	R-404A	R-404A	R-404A	R-404A
Charge (oz./g.)	26/737	50/1420	50/1420	50/1420	76/2152	76/2152
Capacity (BTU/hr) ²						
26°F (-3°C)	1850	3400	5000	6500	9000	15000
0°F (-18°C)	1650	2800	4200	5500	7000	11900
-9°F (-23°C)	1500	2200	3600	4500	5500	9350
-18°F (-28°C)	1250	1800	3200	3900	4800	480
Electrical Data						
RLA - 115V/230V (water-cooled)	5.9/2.9	6.7/3.0	15.2/7.7	-/10.9	-/10.9	-/18.6
RLA - 115V/230V (air/water-cooled)	6.9/3.4	7.7/3.5	16.2/8.2	- /11.4	- /11.4	N/A
LRA - 115V/230V	40.0/20.5	68.0/34.0	59.0/37.0	- /56.0	- /56.0	-/107.0
Max. Circ. Breaker 115V/230V	15.0/10.0	20.0/10.0	35.0/15.0	- /25.0	-/30.0	-/40.0
Min. Circ. Ampacity 115V/230V	10.0/5.0	16.0/7.0	27.0/14.0	-/20.0	-/20.0	-/30.0
Unit Dimensions (in/mm)						•
D (Depth)4	14.1/358	14.1/358	14.1/358	20.0/508	20.0/508	20.0/508
W (Width)⁵	13.1/334	13.1/334	13.1/334	17.0/432	17.0/432	17.0/432
H (Height)	10.5/267	13.6/346	14.8/375	15.3/387	15.3/387	16.0/406
Electrical Box Dimensions (in/mm)					
D (Depth)			10.87	5/276		
W (Width)			10.62	5/270		
H (Height)	4.0/102					
Weight (lbs/kg) ⁶						
Net	47.0/21.3	78.0/35.4	74.0/33.6	75.0/34.0	77.0/34.9	92/41.7
Ship	63.0/28.6	94.0/42.6	92.0/41.7	93.0/42.2	95.0/43.1	110/49.9

- $^{\rm 1}$ Add a 'Z' to the model number to indicate 230 VAC for models AC425 through AC475. Also
- add HA to model numbers for air cooled option (not available on AC4200Z).

 BTU/hr. ratings are the average rate of heat extraction from holdover plates and are not the capacity of the compressor or condensing unit. These figures are to be used to determine
- run times required to maintain box design temperatures.

 ³ Physical dimensions of 50Hz models may vary.
- ⁴ Add 2" (51 mm) for condensate hose connector. Add additional 10.75" (273 mm) for air cooled option.
- Add ½" to width for air cooled option on AC425-475HA.
 Add 8 lbs (3.6kg) for remote electrical box. Add 20-30 lbs. for air cooled option. All weights include refrigerant charge. Ship weights include electric boxes.





DOMETIC MARINE DIVISION


2000 N. Andrews Ave. Ext. I Pompano Beach, FL 33069 USA I 954-973-2477 I Fax 954-979-4414 www.DometicUSA.com | MarineSales@DometicUSA.com

24/7 Tech Support for United States & Canada:

8:00 AM to 5:00 PM Eastern Time: 800-542-2477 After hours and weekends: 888-440-4494

International Sales & Service:





Custom Evaporators



Custom Stainless Flat Plates Shown



Custom Wrapped Box Evaporators Shown

Custom Flat Plate Evaporators

Custom stainless steel plates are available for installation into an insulated box. The plates have stainless tubing with special heat transfer compound to improve efficiency. Rectangular plates of any dimension from 10" - 36" (254mm - 914mm) are available. Plate size is chosen to maximize the surface area in the box, with a minimum of 40% of the inside wall area covered. Plates are pre-charged with R-134A, and have quick connect fittings. Plates without charge are also available.

Custom Wrapped Box Evaporators

Cruisair custom wrapped boxes are ideal for use where a clean box interior is necessary, although almost any refrigeration application can be built. Using the wrapped box as bait freezers or catch boxes helps keep the items from freezing to the evaporator surface, and aids in cleaning of the box. The fiberglass box is wrapped with copper tubing and pre-charged with R-134A at the factory. A special heat transfer compound is used to help heat transfer from the box to the tubing. All boxes are supplied with quick connect fittings to speed installation. In fact, Cruisair can offer a turn-key product: the fiberglass box per your design, wrapped with tubing and insulated.

Pre-charged 3/8" copper tubing for wrapping boxes is also available in lengths of 50' - 150' (15.2m - 45.7m).

Contact the applications department for help in designing your refrigeration system.

Key Benefits

Custom Wrapped Box

- Inside of freezer box is free of all refrigeration equipment, and has a clean look.
- Less holes through box mean less chance of content leakage.
- There are no plates for food, bait, or catch to freeze on.
- · Easy cleaning of box.
- Excellent performance as a freezer or refrigerator.
- · Factory sealed refrigerant connections of evaporator tubing.
- Cruisair will help design the box that will fit your needs.
- Cruisair can build a turn-key unit which includes the fiber glass box, tubing wrap, and insulation.

Custom Flat Plates

 Cruisair custom stainless steel refrigeration plates can be the answer to refrigeration of your fish box, cockpit freezer, drink box, bait freezer, or any other custom refrigeration needs.

- Refrigeration plates can be built to the exact dimensions of each particular box requirement.
- Cruisair refrigeration plates are ideal for both freezer and refrigeration applications.
- Refrigeration plates are constructed of durable 18 gauge 304 stainless steel which will resist corrosion from harsh environments and damage from objects in the box.
- Total thickness of plate is held to a max. of 5/8" which allows for use
 of virtually all of the interior of the box.
- Refrigerant tubing is spot welded to the underside of the plate. The tubing is 3/8" stainless steel, so it also resists corrosion from harsh environments.
- Cruisair will help with box design, thickness, condenser sizing and plate sizing.



Specifying Your Custom Flat Plate Evaporators

To Determine what size plates you will need to order, first decide where you can place the plates in the box to maximize plate surface area. Plate surface area should be at least 40% of the box's total surface area, which means adding all six sides of the inside of the box into the equation. Less plate surface can be used when box is operating only as a refrigerator (35°F+).

For example, a box that is 20" long, 20" deep, and 10" wide has a total of 1600 sq. inches. Forty percent of 1600 sq. inches is 640 sq. inches, so we

will need plates to cover at least 640 sq. inches. If we pick the two ends, that only gives about 400 sq., but if we cover the two sides that are 20" x 20", we have about 800 sq. inches to cover. This would give enough plate surface area to efficiently cool the box.

When ordering, be sure to specify length and width of plate, where the refrigerant lines need to come out of the plate, and length of the lines.

Contact the applications department for help in designing your refrigeration system.

DOMETIC MARINE DIVISION

2000 N. Andrews Ave. Ext. I Pompano Beach, FL 33069 USA I 954-973-2477 I Fax 954-979-4414 www.DometicUSA.com I MarineSales@DometicUSA.com

24/7 Tech Support for United States & Canada:

8:00 AM to 5:00 PM Eastern Time: 800-542-2477 After hours and weekends: 888-440-4494

International Sales & Service:

Europe & the Middle East: Call +44(0)870-330-6101 For all other areas visit our website to find your nearest distributor.



Dealer:

Dry Evaporator Plates



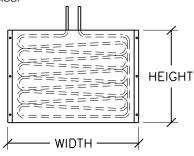
HEIGHT WIDTH

HORIZONTAL PLATE

		CAPACITIES IN BTU/Hr, DIMENSIONS IN INCHES									CHES
		HORIZONTAL PLATE WIDTH*									
		8	12	16	20	24	28	32	36	40	44
	7.50	9	14	18	23	28	32	37	41	46	50
	9.75	13	19	25	32	38	44	50	57	63	69
*	12.00	16	24	32	40	48	56	64	72	80	88
\pm	14.25	19	29	39	49	58	68	78	88	97	107
16	16.50	23	34	46	57	69	80	92	103	115	126
무	18.75	26	40	53	66	79	92	105	119	132	145
H	21.00	30	45	60	74	89	104	119	134	149	164
ATE	23.25	33	50	66	83	100	116	133	150	166	183
PL/	25.50	37	55	73	92	110	128	147	165	183	202
	27.75	40	60	80	100	120	140	160	180	201	221
۸L	30.00	44	65	87	109	131	152	174	196	218	239
ONT	32.25	47	70	94	117	141	164	188	211	235	258
0	34.50	50	76	101	126	151	176	202	227	252	277
ORIZ	36.75	54	81	108	135	162	188	215	242	269	296
OF	39.00	57	86	115	143	172	201	229	258	286	315
I	41.25	61	91	121	152	182	213	243	273	304	334
	43.50	64	96	128	160	193	225	257	289	321	353
	45.75	68	101	135	169	203	237	270	304	338	372

Features

- Grunert stainless steel dry Evaporator Plates provide an effective solution for cooling cockpit freezers, drink boxes and custom refrigeration applications.
- Evaporator plates are a cost effective solution when holdover systems are not required.
- Evaporator plates can be specified for both refrigeration and/ or freezer applications.
- Minimal plate thickness (9/16") allows for a clean, wall to wall installation inside any box.
- Plates are constructed of 20 gauge #304 stainless steel for strength and a #3 finish for aesthetics.
- Refrigerant connections are constructed of 3/8" O.D. copper tube. Optional flare quick disconnect (QD) or swagelok fittings are available upon request.
- Properly sized plates will rapidly lower and thermostatically maintain box temperature on demand. Properly insulated boxes will maintain desired temperatures with minimum compressor duty cycles.



VERTICAL PLATE

CAPACITIES IN BTU/Hr, DIMENSIONS IN INCHES

			VERTICAL PLATE WIDTH*								
		9.5	13.5	17.5	21.5	25.5	29.5	33.5	37.5	41.5	45.5
	6.00	9	14	18	23	28	32	37	41	46	50
	8.25	13	19	25	32	38	44	50	57	63	69
	10.50	16	24	32	40	48	56	64	72	80	88
*	12.75	19	29	39	49	58	68	78	88	97	107
Ή	15.00	23	34	46	57	69	80	92	103	115	126
EIGH	17.25	26	40	53	66	79	92	105	119	132	145
Ī	19.50	30	45	60	74	89	104	119	134	149	164
Ш	21.75	33	50	66	83	100	116	133	150	166	183
ΑT	24.00	37	55	73	92	110	128	147	165	183	202
	26.25	40	60	80	100	120	140	160	180	201	221
17	28.50	44	65	87	109	131	152	174	196	218	239
K	30.75	47	70	94	117	141	164	188	211	235	258
\mathbb{H}	33.00	50	76	101	126	151	176	202	227	252	277
VER.	35.25	54	81	108	135	162	188	215	242	269	296
>	37.50	57	86	115	143	172	201	229	258	286	315
	39.75	61	91	121	152	182	213	243	273	304	334
	42.00	64	96	128	160	193	225	257	289	321	353
	44.25	68	101	135	169	203	237	270	304	338	372



When choosing the proper plate sizes, primary consideration should be given to calculated BTU loads as well as box design and usage. Any special requirements must be determined prior to selection and installation.

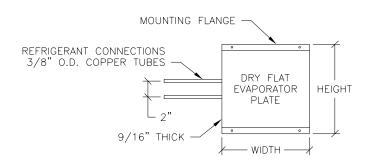
Evaporator plates may be used for freezer or refrigerator box applications. Plates must be specified for horizontal or vertical operation and must be oriented correctly when mounting. Vertical plates must be mounted with the refrigerant connections going up or down. However, in either case, the refrigerant must feed into the tube on the right. Horizontal plates must be mounted with the refrigerant connections going left or right. However, in either case, the refrigerant must feed into the bottom tube. Either may be used as a shelf across the interior surface. Each plate has mounting flanges with 1/4" diameter holes for securing the plates.

Plates must be mounted with stand-offs to expose the back surface area of the plate to provide proper performance. A minimum of 5/8" clearance between the box and the back of the plate is recommended.

Expansion valves must be located and fastened properly. Do not install expansion valves with the diaphragm on the bottom. Recommended location of the valve is in the box with the plate(s). The expansion valve sensing bulbs are to be properly located and secured on the outlet (suction line) of the last plate(s) in series. Recommended location is on a horizontal portion of tubing on the top (between ten and two o'clock). If either the expansion valve or its sensing bulb must be located outside of the box, each part must be properly insulated to protect against condensation, as well as to allow accurate temperature sensing of the bulb.

Information needed when ordering dry flat evaporator plates:

- 1) Measure internal dimensions of refrigerator/ freezer box.
- 2) Calculate internal volume of box ((see example below).
- Measure thickness of insulation around box.
- 4) Use appropriate chart below to get BTU/Hr gain.
- See charts on front of this sheet to determine which plate(s) will fit your application.
- 6) Type of plate needed:____horizontal___vertical
- 7) List dimensions of plate(s), (width x height) _____" x____"
- 8) Will plates fit through the opening of the box: yes/ no.
- 9) Length of refrigerant connections (8" is standard) ______"
- 10) Location of connections on horizontal plate, top/center/bottom (center is standard)_____. Location of connections on vertical plate, left/center/right (center is standard)____.



HORIZONTAL PLATE SHOWN SEE FRONT OF THIS SHEET FOR VERTICAL PLATE CONFIGURATION

45°F	45°F REFRIGERATOR							
BTU	BTU GAIN PER HOUR							
CUBIC	IN	SULA	NOIT,	**				
FEET*	2"	3"	4"	6"				
1	30	20	15	10				
2	47	31	24 31	16				
3	62	41	31	21				
4	75	50	37	21 25				
5	87	58	43	29				
6	98	65	49	33				
8	119	79	59	40				
10	138	92	69	46				
12	156	104	78	52				
14	173	115	86	58				
16	189	126	94	63				
18	204	136	102	68				
20	219	146	110	73				

1	10°F FREEZER								
BTU	BTU GAIN PER HOUR								
CUBIC	IN	ISULA	NOIT	**					
FEET*	2"	3"	4"	6"					
1	46	31	23	15					
3	73	49	36	24 32 39 45					
	96	64	(48)	32					
4	116	77	58	39					
5	134	90	67	45					
6	152	101	76	51					
8	184	123	92	61					
10	213 241	142	107	71					
12	241	161	120	80					
14	267	178	133	89					
16	292	194	146	97					
18	316	210	158	105					
20	339	226	169	113					

(O°F FREEZER								
BTU	GAIN	PER	: HOI	JR					
CUBIC	IN	SULA	NOIT,	**					
FEET*	2"	3"	4"	6"					
1	51	34	26	17					
2	82	54	41	27					
3	107	71	53	36					
4	129	86	65	43					
5	150	100	75	50					
6	170	113	85	57					
8	205	137	103	68					
10	238	159	119	79					
12	269	179	135	90					
14	298	199	149	99					
16	326	217	163	109					
18	353	235	176	118					
20	378	252	189	126					

_	- TO F FREEZER									
BTU	GAIN	PER	: HOI	JR						
CUBIC	IN	SULA	NOIT,	**						
FEET*	2"	3"	4"	6"						
1	57	38	28	19						
2	90	60	45	30						
3	118	79	59	39						
4	143	95	72	48						
2 3 4 5 6	166	111	83	55						
6	187	125	94	62						
8	227	151	114	76						
10	263	176	132	88						
12	297	198	149	99						
14	330	220	165	110						
16	360	240	180	120						
18	390	261	195	130						
20	418	279	209	139						

10°E EDEE7ED

(48) Example Circled: A 10° freezer box with inside dimensions of 24" height, 12" depth and 18" width has an internal volume of 5,184 in³ (24.00" x 12.00" x 18.00"). Divide the 5,184 in³ by 1,728 (one cubic foot) to get three cubic feet. With 4"of insulation, a 48 BTU/hr gain is found on the chart. Referring to the capacities charts on the front of this sheet, two 12.00" x 12.00" horizontal (48 BTU/hr), two 13.50" x 10.50" vertical (48 BTU/hr), one 12.00" x 23.25" horizontal (50 BTU/hr) or one 13.50" x 21.75" vertical (50 BTU/hr) plate(s) may be used.

DOMETIC MARINE DIVISION

2000 N. Andrews Ave. Ext. I Pompano Beach, FL 33069 USA I 954-973-2477 I Fax 954-979-4414 www.DometicUSA.com I MarineSales@DometicUSA.com

24/7 Tech Support for United States & Canada:

8:00 AM to 5:00 PM Eastern Time: 800-542-2477 After hours and weekends: 888-440-4494

International Sales & Service:



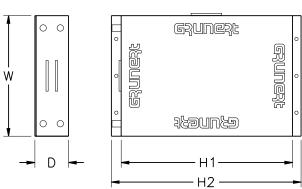


^{*} To convert cubic meters to cubic feet, multiply by 35.31

^{**} Two pound density poly-foam insulation with an R value of 5.5 and ambient temperature of 95° F.

Holdover Plates





True Eutectic Solution

- Specially formulated mixture of water, salts and inhibitors.
- Provides stable box temperatures throughout holdover period.
- Injected into plates under a vacuum (30 microns).
- Four temperature ranges available: 0°F (-18°C), -9°F (-23°C), and -18°F (-28°C) for freezer applications and 26°F (-3°C) for refrigerator applications.

Unique Stainless Steel Construction

- Hand polished #304 stainless steel (.062) for clean, aesthetic appearance.
- Easy mount flange system on short side of all plates.
- Internally gusseted steel tubing improves thermal transfer and is high pressure tested to 550 psi.
- Hand welded seams by certified TIG welders.
- Wide variety of sizes and ranges to accommodate various box designs.

Dual Circuit Design

- Permits paralleled operation for engine drive and AC or DC voltage condensing units for redundancy.
- Retrofit crossover assembly for easy conversion to single unit.
- Rapid "pull down" of plate temperature when run with a double pass on one condensing unit.
- Dual set of thermostat sensing wells for accurate temperature control.

Plate Selection ¹	12 x 10	16 x 10	20 x 8	20 x 10	16 x 14	24 x 10	24 x 13
Capacity (BTU/hr)						,	
Refrigerator (26°F/-3°C)	1243	1708	1980	2174	2356	2653	3469
Freezer (0°F/-18°C)	1117	1536	1780	1955	2118	2385	3118
Freezer (-9°F/-23°C)	1023	1438	1480	1851	2025	2265	2984
Freezer (-18°F/-28°C)	1058	1486	1531	1914	2095	2342	3086
Dimensions (in/mm) ²							
H1 (Height)	10.0/254	14.0/356	18.0/457	18.0/457	14.0/356	22.0/559	22.0/559
H2 (Height) ³	11.5/292	15.5/394	19.5/495	19.5/495	15.5/394	23.5/597	23.5/597
W (Width)	10.0/254	10.0/254	8.0/203	10.0/254	14.0/356	10.0/254	13.0/330
D (Depth)		26°F and 0°F plates = 3.0/7.6 -9°F and -18°F plates = 3.38/8.6					
Weight (lb/kg)	19.0/8.6	26.0/11.8	28.0/12.7	33.0/15.0	34.0/15.5	35.0/15.9	54.0/24.5
Refrigerant Connections ⁴			1/2" O.D	. x 3/4" L - S.S	. Stubs	-	

Notes:

- 1 Plates can be mounted in either horizontal or vertical configurations, with connections either at right, left, up or down. Refrigerant line connections are always located on short dimension of plate.
- ² Custom plate sizes on request.
- Dimension includes two 3/4" flanges with 1/4" diameter mounting holes.
- ⁴ All plates can be prefabricated to customer's requirements, including copper stubs, flare connections and fittings, crossover assemblies and Swagelock™ fittings.



When choosing the proper plate sizes, primary consideration should be given to calculated BTU loads as well as box design and usage. Any special requirements must be determined prior to selection and installation.

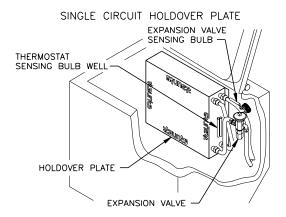
Holdover plates are available with 26°F (-3°C) eutectic solution for refrigerator box applications, and 0°F (-18°C), -9°F (-23°C) and -18°F (-28°C) solutions for freezer box applications. The freezer plates are identified with 1, 2, or 3 (for the 0, -9 and -18°F plates respectively) V-notches located on the mounting flange at the same end as the refrigerant line connections. The 26°F plates have no notch in the flange. All plates have a serial code and plate temperature inscribed on the back of the mounting flange on the opposite end.

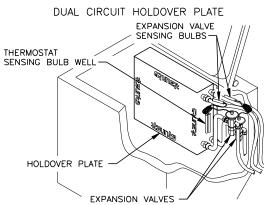
The Grunert line of holdover plates is designed to be installed in any position on a box's interior surface, or as a shelf across the interior space. Each plate has mounting flanges across both short ends (smaller dimension) with 1/4" diameter mounting holes. Secure the plate(s) with the proper fasteners (lag screws, thru-wall connectors, etc.) to support the weight and torsion load from the vessel's movement.

Plates must be mounted with stand-offs to expose the back surface area of the plate to provide proper performance. A minimum of 5/8" (1.6cm) clearance between the box and the back of the plate is recommended.

Expansion valves must be located and fastened properly. Do not install expansion valves with the diaphragm on the bottom. Recommended location of the valve is in the box(es) with the plate. The expansion valve sensing bulbs are to be properly located and secured on the outlet (suction line) of the last plate in series. Recommended location is on a horizontal portion of tubing on the top (between ten and twelve o'clock). If either the expansion valve or its sensing bulb must be located outside of the box, each part must be properly insulated to protect against condensation, as well as to allow accurate temperature sensing of the bulb.

Thermostat sensing bulbs are to be inserted into the sensing wells located on the holdover plate. Two sets of wells are located on two sides of each plate. Once a plate has been positioned in a box, the well(s) that are located on the side (vertical surface) should be used for the most accurate sensing of plate temperature.





26°F R	EFRIC	ERAT	OR P	LATE
BTU	'	/OLUI	ME II	V
LEAK	С	UBIC	FEE.	Γ*
IN 24			NOIT.	**
HOURS	6"	4"	3"	2"
5200				14
5000				-13-
4800			-20-	
4600			-18-	12
4400				11
4200			16	10
4000			14-	
3800		-20-		
3600		-18-	12	8
3400		-16-	-10-	7 -
3200	-20-	-14-		
3000	-18-	-13-	- 9 - - 8 - - 7 -	6
2800 2600		11-	[7]	5
2600	14	10-	[á]	4 -
2400	12 10	- 8 -	[5]	-4
2200	10	-	- 6 - - 5 - - 4 -	- 3 -
2000	8	6		
1800	6	5	3	2 -
1600	L / _	4	2 -	
1400	- 4 - - 3 - - 2 -	3		
1200	L 2 -	- 2 -	L 1 -	1
1000			' -	

0°F								
BTU		VOLUME IN						
LEAK		<u>UBIC</u>						
IN 24	IN	ISULA		**				
HOURS	6"	4"	3"	2"				
5200	16	11	8	- 5 -				
5000		10-		5				
4800	14	10	7					
4600	-12-			4 -				
4400	12	8	6	4 -				
4200	-10-							
4000	2		5	3 -				
3800	- 8 -	6		J				
3600			4					
3400	6							
3200		4 -	- 3 -	2 -				
3000			J					
2800	4							
2600	- 3 -	\Box	2					
2400)							
2200	- 2 -	2		1				
2000			L 1 _					
1800		L 1 -	-					
1600	1	_ '						
1400								
1200								
1000								

-9'F FREEZER PLATE					
BTU	1	BTU			
LEAK	С	LEAK			
IN 24		ISULA			IN 24
HOURS	6"	4"	6"	4"	HOURS
5200		10			9600
5000	14				9400
4800					9200
4600	12	- 8 -			9000
4400	-10-	- 0 -			8800
4200	-				8600
4000	- 8 -	6			8400
3800	٥				8200
3600					8000
3400	6	- 4 -			7800
3200		- 4			7600
3000		- 3 -		20	7400
2800	4				7200
2600				18	7000
2400		2			6800
2200	2			-16-	6600
2000				-10-	6400
1800	_ 1 _	1		-14-	6200
1600			-20-	-4	6000
1400			20-		5800
1200			18	12	5600
1000			16		5400

BTU VOLUME IN BTU								
BTU		BTU						
LEAK	С	LEAK						
IN 24	- 11	IN 24						
HOURS	6"	4"	6"	4"	HOURS			
5200	-12-	- 8 -			9600			
5000	2	0 7			9400			
4800	-10-				9200			
4600	10				9000			
4400	- 8 -	6			8800			
4200	5				8600			
4000					8400			
3800	6			20	8200			
3600		4			8000			
3400				-18-	7800			
3200	4	3		-10-	7600			
3000					7400			
2800	3			16	7200			
2600		2			7000			
2400	2			14-	6800			
2200			20	F14-	6600			
2000	1 -	1			6400			
1800			18	12	6200			
1600			-16-		6000			
1400			-	10-	5800			
1200			-14-	T'0-	5600			
1000			4		5400			

Dealer.

_18*E EDEE7ED DIATE

- 3 EXAMPLE CIRCLED: A 0' freezer box with inside dimensions of 24" height, 12" depth and 18" width has an internal volume of 5184 cubic inches (24x12x18). Divide the 5184 cubic inches by 1728 (one cubic foot) to get three cubic feet. With 4" of insulation, a 2700BTU leak is found from the chart. Referring to the 0' Freezer Capacity (BTUs) row on the front of this sheet, two 16x10 plates (3072BTUs) or one 24x13 plate (3118BTUs) may be used.
- * TO CONVERT CUBIC METERS TO CUBIC FEET, MULTIPLY BY 35.31
- ** CHART IS DESIGNED USING POLY FOAM WITH A TWO POUND DENSITY RATING

DOMETIC MARINE DIVISION

2000 N. Andrews Ave. Ext. I Pompano Beach, FL 33069 USA I 954-973-2477 I Fax 954-979-4414 www.DometicUSA.com I MarineSales@DometicUSA.com

24/7 Tech Support for United States & Canada:

8:00 AM to 5:00 PM Eastern Time: 800-542-2477 After hours and weekends: 888-440-4494

International Sales & Service:



Eskimo Ice Fishbox Ice Systems

For Serious Tournament Anglers



Crushed ice-preferred by fishermen-cools more quickly and

packs better. A Dometic Eskimo Ice system produces up to 600 pounds (272 kg) of crushed ice per day to keep even the largest catches fresh. Ice is generated within minutes after starting the unit, and makes up to 25 pounds (11.3 kg) of ice per hour under normal operating conditions.

The easy-to-install Eskimo Ice system is designed to be mounted below deck or in an engine room where it is protected from salt spray. The ice it produces can be pumped through hose lengths up to 30 feet (9.1 meters) to nearly any desired location onboard, such as a fish box or cooler.



All self-contained and remote Eskimo Ice systems feature the Smart Logic Digital Display. A full menu of sensors and status lights monitor gas pressure, auger motor, compressor, water level, ice level, and ice clogs, and will shut off the system if problems are detected. The system automatically resets and restarts for certain key functions that can be triggered by extreme boat motion.

Available in either 60Hz or 50Hz versions. Digital-control retrofit kits are available.

Key Benefits

- Available in 60Hz or 50Hz.
- Self-contained and remote models available with Smart Logic digital control
- Up to two remotely mounted digital displays/user interface panels.
- Photo-electric ice-level sensor.
- Start-time delay.
- Fresh water filter included.
- Pre-charged system.
- Sensors monitor all system functions.
- Manual reset to restart system from lock-out.
- Improved fresh-water float switch.
- Redesigned refrigerant meter for improved performance in cold water.
- Optional side and top covers for protection and improved appearance.

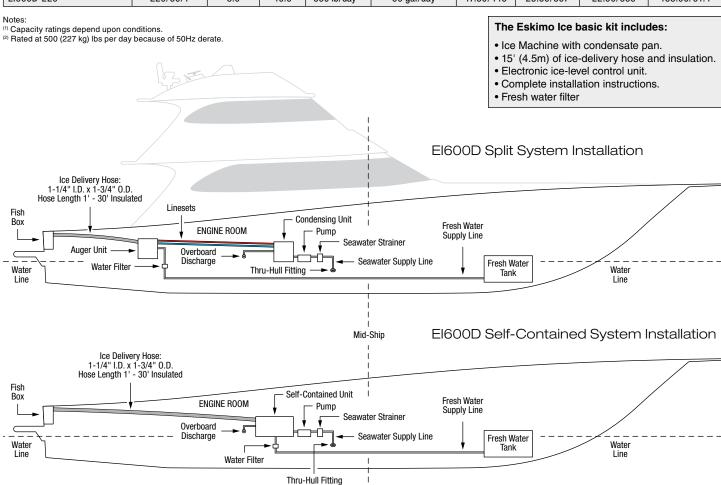


1 - 2450



Technical Specifications for Eskimo Ice 600 Series

Model	Volts/Freq/Ph	Running Amps	LRA	Capacity ⁽¹⁾	Water Consumption	Dimensions (in/mm)			Net Weight
Model						Width	Depth	Height	(lb/kg)
Remote Systems									
EIR600-115 Condensing Unit	115/60/1	14.0	66.3	N/A	N/A	12.88/327	12.88/327	15.00/381	67/30.5
EIR600-115 Auger Unit	115/60/1	2.0	N/A	600 lb/day	60 gal/day	14.25/362	16.38/416.1	20.88/530.4	83/37.7
EIR600-230 Condensing Unit	230/60/1	7.0	33.5	N/A	N/A	12.88/327	12.88/327	15.00/381	67/30.5
EIR600-230 Auger Unit	230/60/1	1.0	N/A	600 lb/day	60 gal/day	14.25/362	16.38/416.1	20.88/530.4	83/37.7
EIR600-220 Condensing Unit	220/50/1	6.5	40.0	N/A	N/A	12.88/327	12.88/327	15.00/381	67/30.5
EIR600-220 Auger Unit	220/50/1	1.0	N/A	500 lb/day(2)	60 gal/day	14.25/362	16.38/416.1	20.88/530.4	83/37.7
Remote Electrical Box	N/A	N/A	N/A	N/A	N/A	9.25/234	5.38/136	6.38/162	4.00/1.81
Self-Contained Systems									
EI600D-115	115/60/1	16.0	66.3	600 lb/day	60 gal/day	17.50/445	23.50/597	22.00/559	135.00/61.4
EI600D-230	230/60/1	7.5	33.5	600 lb/day	60 gal/day	17.50/445	23.50/597	22.00/559	135.00/61.4
El600D-220	220/50/1	8.0	40.0	500 lb/day(2)	60 gal/day	17.50/445	23.50/597	22.00/559	135.00/61.4



DOMETIC MARINE DIVISION

2000 N. Andrews Ave. Ext. I Pompano Beach, FL 33069 USA I 954-973-2477 I Fax 954-979-4414 www.DometicUSA.com I MarineSales@DometicUSA.com

24/7 Tech Support for United States & Canada:

8:00 AM to 5:00 PM Eastern Time: 800-542-2477 After hours and weekends: 888-440-4494

International Sales & Service:





SOHY Modelshe

Ice Cube Fishbox Ice System

Produces Up to 250 Lbs. of Ice a Day



The Ice Cube - A Smaller Crushed-Ice System

Dometic Eskimo Ice is available in a smaller version—the Ice Cube—for boats with less space or less demand for daily ice output. Cube-shaped, with a footprint of only 16" x 16" (413mm x 413mm), the Ice Cube makes up to 250 lbs. (113 kg) of crushed ice per day. Ice is generated within minutes after starting the unit, and makes more than 10 lbs. (4.5 kg) of ice per hour under optimal operating conditions.

The Ice Cube is a self-contained unit and easy to install. The ice it produces can be pumped through insulated hose lengths up to 15' (4.5m), to nearly any desired location onboard, such as a fish box or cooler.



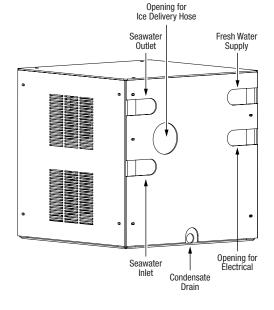
Operation of the Ice Cube is easy with its Smart Logic Digital Displays. A full menu of sensors and status lights monitor gas pressure, auger motor, compressor, water level, ice level, and ice clogs, and will shut off the system if problems are detected. But the system automatically resets and restarts for certain key faults.

Key Benefits

- Small footprint—16" x 16" (413mm x 413mm).
- Available in 50Hz and 60Hz models.
- Up to two remotely mounted digital displays/user interface panels.
- Photo-electric ice-level sensor.
- Start-time delay.
- Water filter included.
- Pre-charged system.
- Sensors monitor all system functions.
- Manual reset to restart system after lockout.
- Improved fresh-water float switch.
- Ventilated cover panels are removable for servicing from virtually any side of the unit.

Technical Specifications for Ice Cube

Model	El250D-115	El250D-220V/50		
Capacity per day (lbs/kg)	250/113 ⁽¹⁾			
Capacity per hour (lbs/kg)	>10.42/>4.73 (1)			
Voltage	115	220		
Frequency	60Hz	50Hz		
Full Load Amps (FLA) Cool	9.68	4.50		
Locked Rotor Amps (LRA)	40.00	14.80		
Refrigerant	R-13	34A		
Water consumption, gallons per day	30 @ 250 lbs			
Water consumption, liters per day	113.56 @ 113.4			
Dimensions				
Height (in/mm)	16.25/413			
Width (in/mm)	16.25/413			
Length (in/mm)	16.25/413			
Connections				
Sea water (in/type)	5/8"/hose barb			
Fresh water (in/type)	1/4"/SAE			
Weight				
Net weight (lbs/kg)	82.0/37.2			
Shipping weight (lbs/kg)	97.0/	43.9		

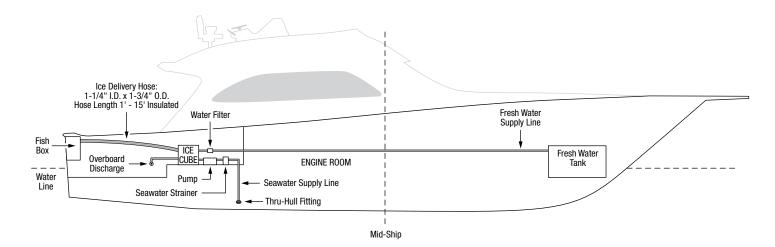


Notes:

Recommended Ice Cube System Installation

The Ice Cube basic kit includes:

- Ice Cube ice-making system.
- (1) Smart Logic digital display.
- Water filter.
- 15' (4.5m) of ice-delivery hose and insulation.



DOMETIC MARINE DIVISION

2000 N. Andrews Ave. Ext. I Pompano Beach, FL 33069 USA I 954-973-2477 I Fax 954-979-4414 www.DometicUSA.com I MarineSales@DometicUSA.com

24/7 Tech Support for United States & Canada:

8:00 AM to 5:00 PM Eastern Time: 800-542-2477 After hours and weekends: 888-440-4494

International Sales & Service:





⁽¹⁾ Under optimal conditions.

For new products and older products (still available on special request), please go to www.dometic.com/marine or call 954-973-2477. This booklet of specification sheets is provided to you for inspection of products. Realize that these sheets contain data that is time-sensitive and subject to change without notice. Changes are made on these sheets periodically as models are improved. We thank you for your interest in Dometic Marine.



Certified Worldwide Sales & Service Network







DOMETIC MARINE DIVISION

2000 N. Andrews Ave. Ext. I Pompano Beach, FL 33069 USA | 954-973-2477 | Fax 954-979-4414 www.DometicUSA.com | MarineSales@DometicUSA.com

24/7 Tech Support for United States & Canada: 8:00 AM to 5:00 PM Eastern Time: 800-542-2477 After hours and weekends: 888-440-4494

International Sales & Service: Europe & the Middle East: Call +44(0)870-330-6101 For all other areas visit our website to find your nearest distributor.



